

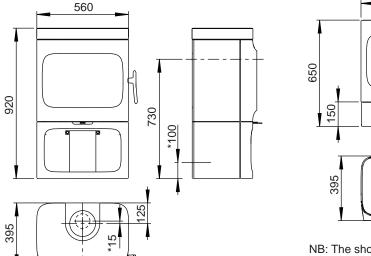
850

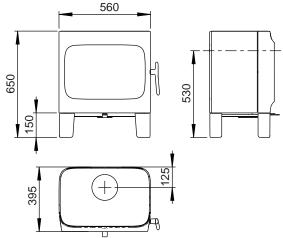
350

395

0

Jøtul F 305 R SL (short legs)





NB: The short legged version (F 305 SL) can only be installed on a constructional hearth which must have an extension of minimum 500 mm in front of the stove. For further information please see Approved Document J2010 Section 2.22.

Jøtul F 305 R LL (long legs)

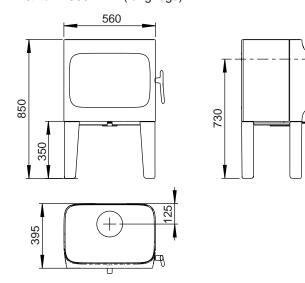
Jøtul F 305 R B (base)

560

730

*100

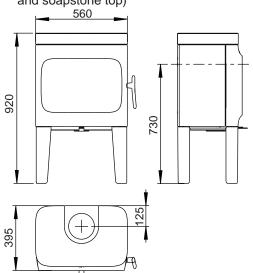
*Outside air connection



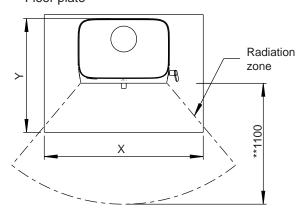
Jøtul F 305 R LL (long legs and soapstone top)

Jøtul F 305 R

Jøtul F 305 R B (base and soapstone top)



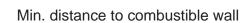
Floor plate




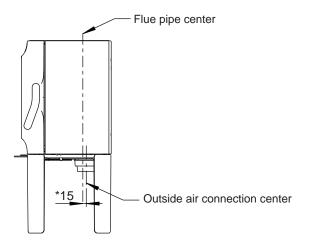
Min. measurements floorplate

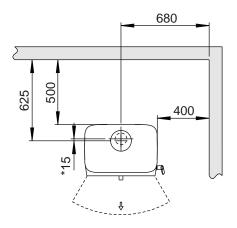
X / Y= According to national laws and regulations

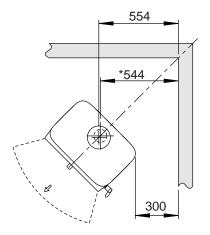
** Min. distance to furniture / combustible material





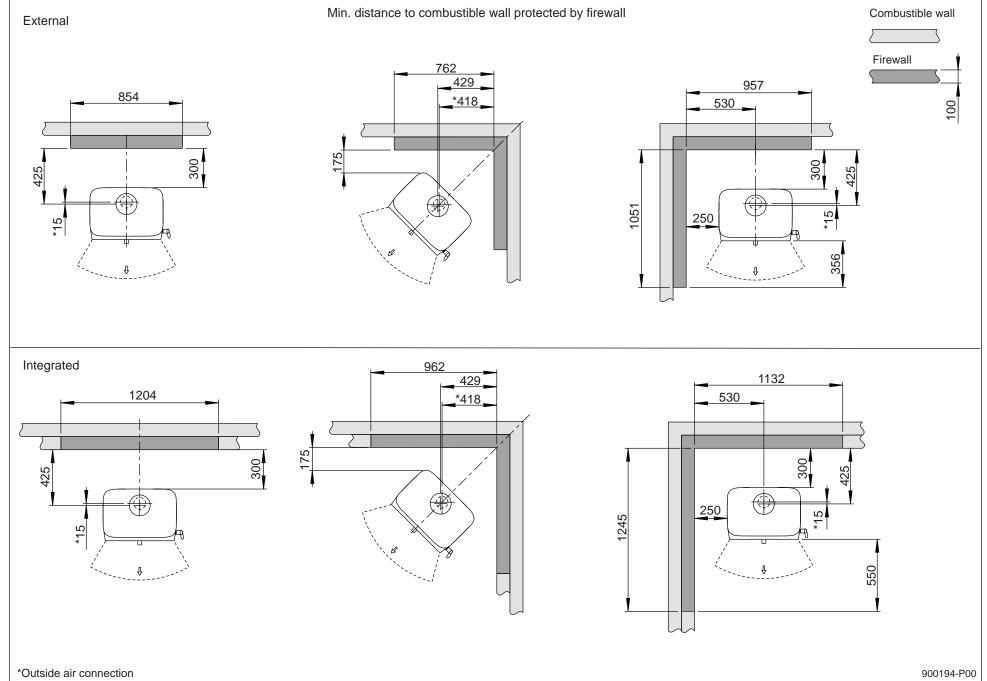


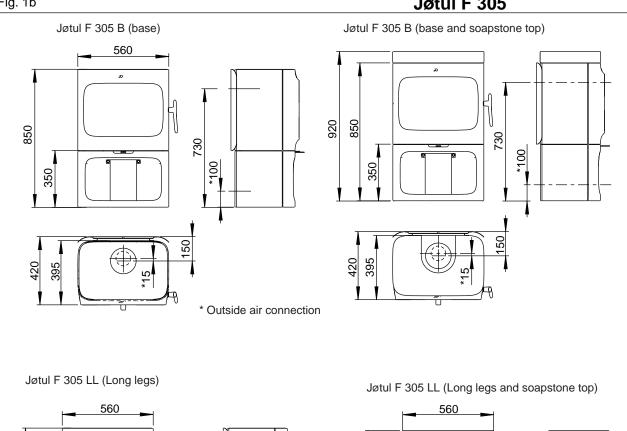


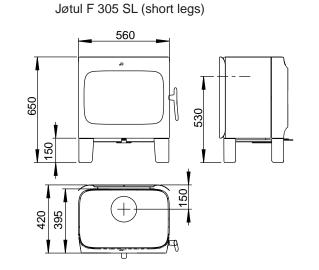


Jøtul F 305 R



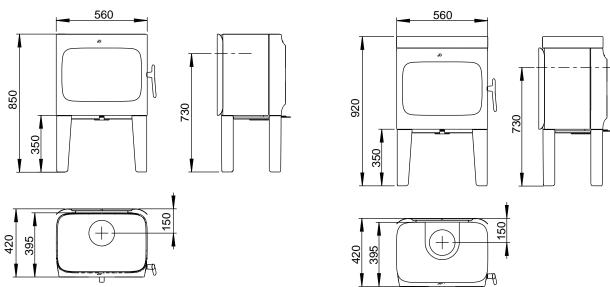


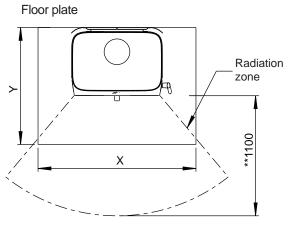




NB: The short legged version (Jøtul F 305 SL) can only be installed on a constructional hearth which must have an extension of minimum 500 mm in front of the stove. For further information please see:

Approved Document J2010 Section 2.22.





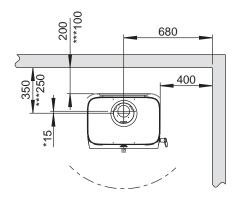
Min. measurements floorplate

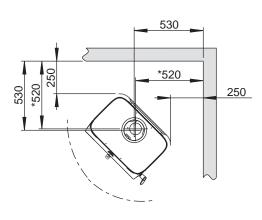
- X / Y= According to national laws and regulations
- ** Min. distance to furniture / combustible material

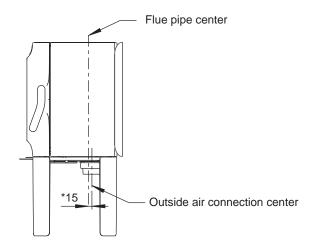
Min. distance to combustible wall

Combustible wall

With standard convection shield







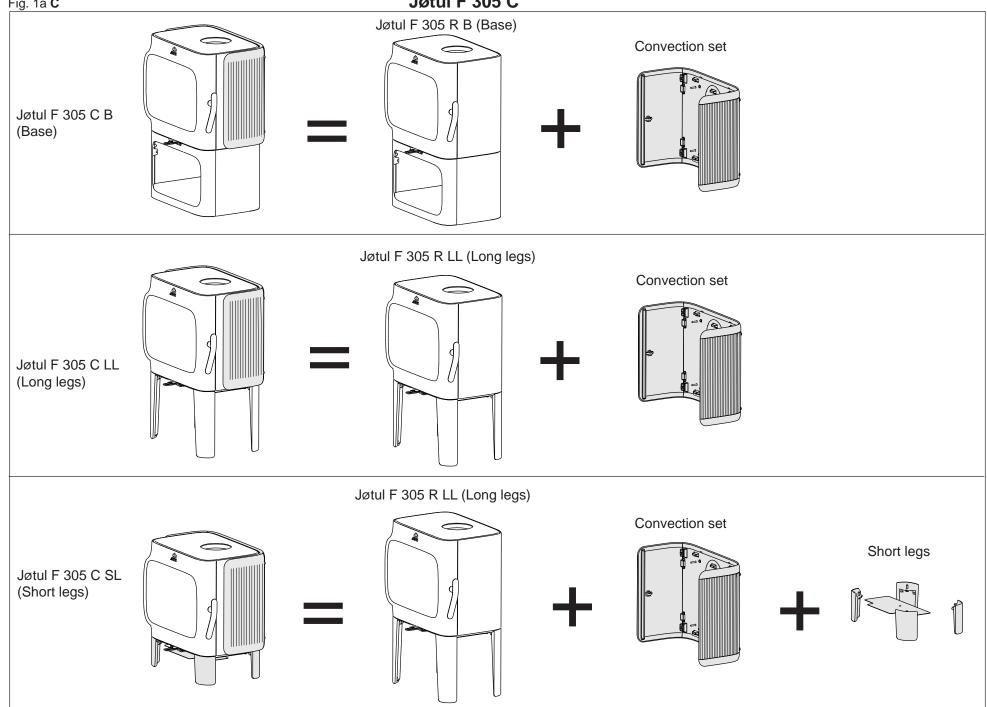
^{*} Outside air connection

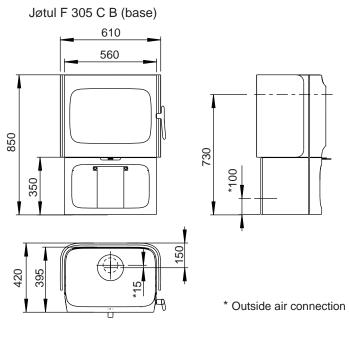
^{***} Distance to combustible wall with semi-insulated / shielded flue pipe.

* Outside air connection

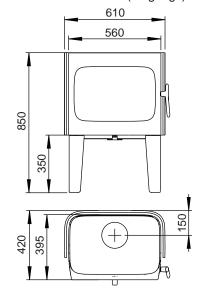
Jøtul F 305

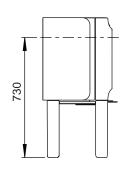
Min. distance to combustible wall protected by firewall Combustible wall External Firewall *15 Integrated

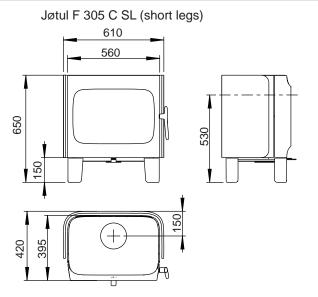




Jøtul F 305 C LL (long legs)



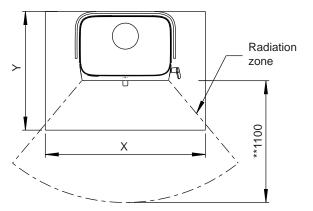




NB: The short legged version (F 305 C SL) can only be installed on a constructional hearth which must have an extension of minimum 500 mm in front of the stove.

For further information please see Approved Document J2010 Section 2.22.

Floorplate




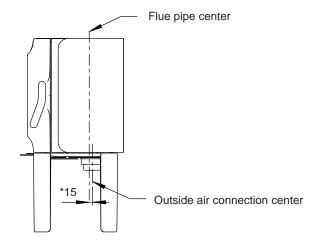
Min. measurements floorplate

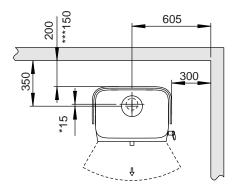
X / Y= According to national laws and regulations

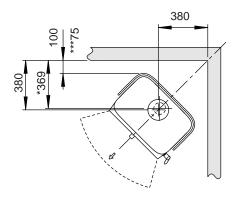
** Min. distance to furniture / combustible material

Min. distance to combustible wall









^{*} Outside air connection

 $^{^{\}star\star\star}$ Distance to combustible wall with semi-insulated / shielded flue pipe.

